ANG Safety

Quarterly Safety Journal 1st Quarter 2019



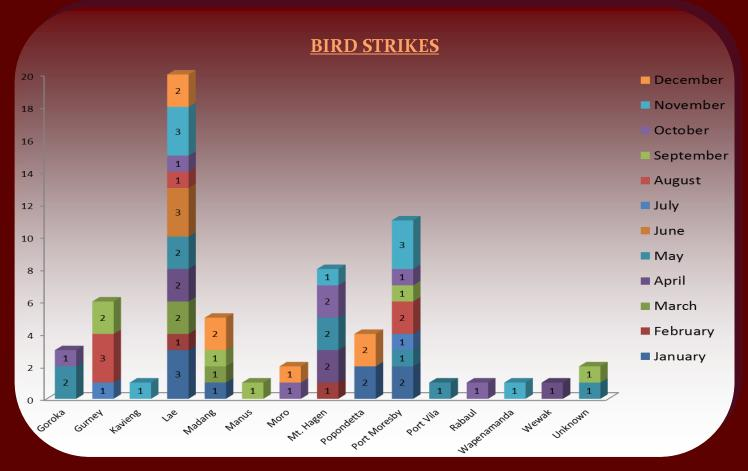
Annual review of OORs for the year 2018 was carried out. Summary of Department wise OORs along with salient occurrences is placed below

OPERATIONS—SAFETY MANAGEMENT SYSTEMS

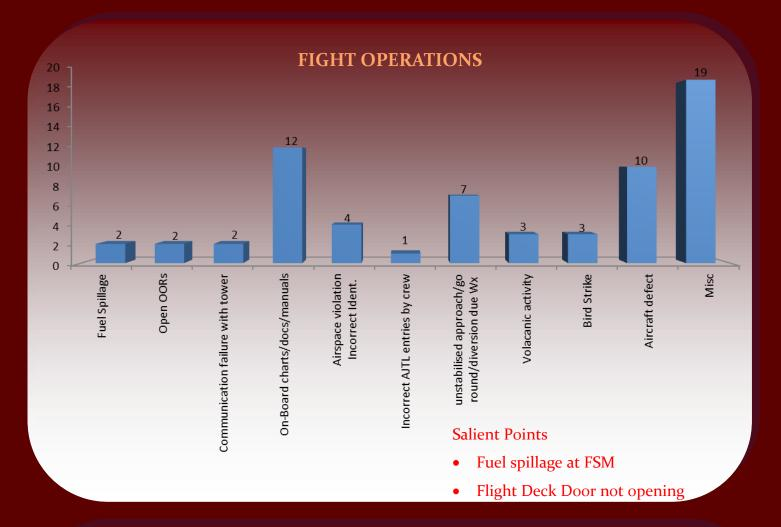
Operations Occurrence Report Summary


- Total No. of OORs 2017: 803
- Total No. of OORs 2018: 621
- Total No. of Reportable to Authority: 178





DEPARTMENT WISE OOR ANALYSIS

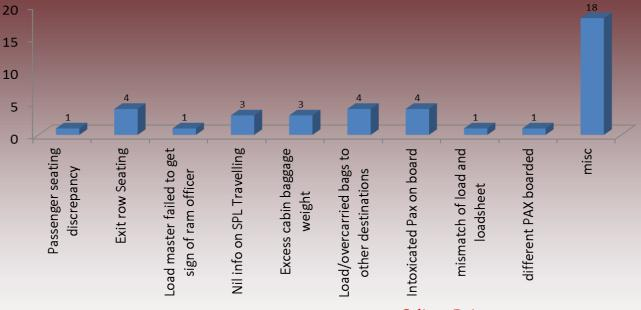




Fuel spillage during refuelling at NAN


Engineering van rash driving

POM OPERATIONS



Salient Points

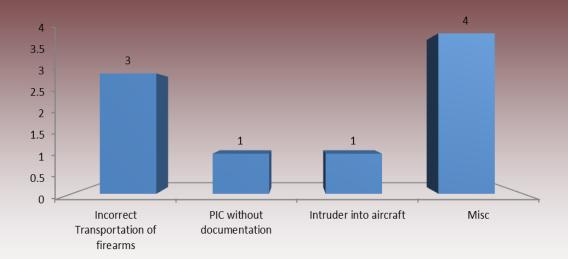
- Exit row seating
- Load overcarried to other stations
- Excess cabin baggage weight



Salient Points

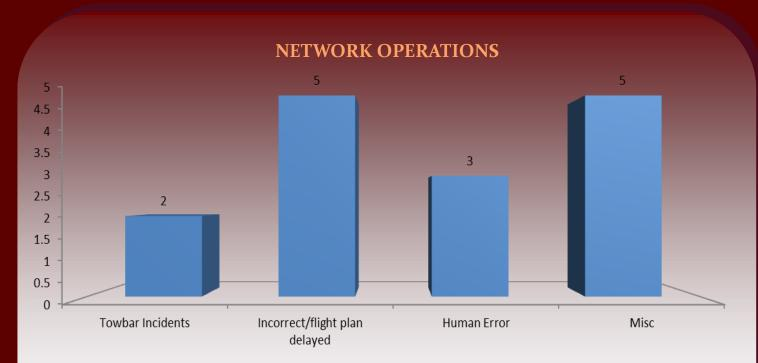
- Headcount mismatch
- Seating discrepancies
- Mismatch of load and loadsheets

SECURITY



Salient Points

• Incorrect transportation of firearms

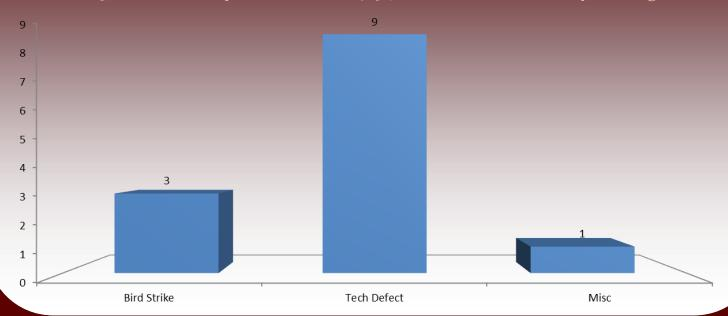


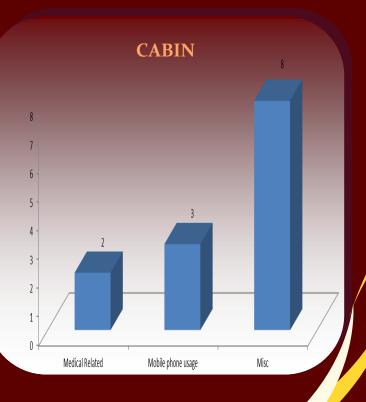
Salient Points

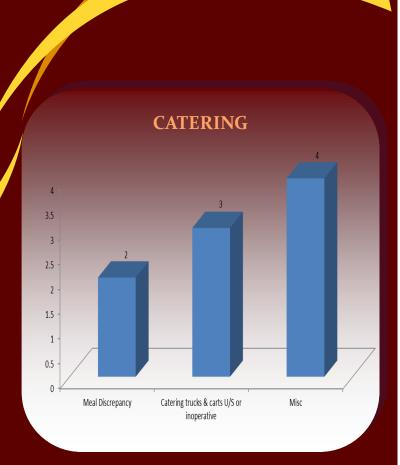
- Incorrect Flight Plan
- Two Towing Incidents

MAINTENANCE CONTROL

A total of 13 OORs for the year 2018, where 7(54%) have been closed beyond target date.









GENERAL OBSERVATIONS

- Risk assessment as a part of Change management not done in one case and not involved CQ&S in another case.
- Timely completion of OORs and AFNs
- HODs to involve personally in assessments of high risk and repeat OORs and AFNs
- Occurrences abroad should be notified immediately to CQ&S in stead of waiting for them to come from Regulators abroad



OPERATIONS—SAFETY MANAGEMENT SYSTEMS

RISK ASSESSMENTS

⇒ Total No. of Risk Assessments carried out—24

SAFETY PROMOTIONS

⇒ Safety Awards Presented—4

AIR NIUGINI SAFETY SYSTEMS OFFICE

ANG HAUS, LEVEL 4,
JACKSONS PARADE, 7 MILE
NATIONAL CAPITAL DISTIRICT

PHONE: 327 3740

EMAIL: safetyoffice@airniugini.com.pg